Factors of Job Placement, Self-Efficacy, and Interpersonal Communication on Employee Performance at PT. Alima Usaha Samudera Shipyard Bulang Tanjungpinang

Nurhasanah* & Hadli Lidya Rikayana

Fakultas Ekonomi, Universitas Maritim Raja Ali Haji

*e-mail: nurhasanah@umrah.ac.id

Abstract

This study aims to explain the effect of Job Placement, Self-Efficacy, and Interpersonal Communication on Employee Performance. The population in this study were 36 employees at PT. Alima Usaha Samudera Shipyard, Kampung Bulang Tanjungpinang. Sampling with saturated technique, the sample size is 36 employees. This type of research is quantitative research. In the questionnaire, the validity and reliability were tested. Data were analyzed using multiple linear regression analysis, including t test, F test and coefficient of determination. The results showed that partially the variable Job Placement (X1), Self-Efficacy (X2), and Interpersonal Communication (X3) had a significant effect on Employee Performance. The results of the F test obtained that the F value counted 57.821 with the F table value 2.90 identified that the variable job placement, self-efficacy, and interpersonal communication simultaneously had a significant effect on the employee Performance variable (Y). Based on the coefficient of determination test, about 83% of the Employee Performance variable is influenced by the Job Placement, Self-Efficacy, and Interpersonal Communication variables. The remaining 17% is influenced by other factors that are not explained in this study.

Keywords: Job Placement, Self-Efficacy, Interpersonal Communication and Employee Performance.

1. Introduction

The maritime industry in Indonesia is currently showing an increasing market demand. The maritime industry can be defined as all companies or industries related to activities at sea, which include sea transportation, shipbuilding, offshore, research and leisure industries. In Indonesia, marine activities or activities are very high considering that most of Indonesia's territory is the sea, so ships that function as transportation and job tools are needed. The ship is a floating structure that moves on the sea surface (Hutauruk & Rengi, 2014). Rapid technological developments have an impact on changes that occur in the Company, to be able to adapt to technological developments and survive in the competition the Company requires the support of adequate resources. One of the resources that plays an important role in the development of the Company is human resources. Human resources will process other resources by utilizing technology to achieve the Company's goals. One of the important aspects in human resources is performance.

© Authors. Terms and conditions of this job is licensed under a Creative Commons Attribution-NonCommercial-NoDerivatives 4.0 International License apply. Correspondence: Nurhasanah, *Universitas Maritim Raja Ali Haji*. Email: nurhasanah@umrah.ac.id

Performance is a record of the results or outcomes produced by certain job functions or activities carried out within a certain period of time. According to Benardin and Russell in Priansa (2014:270), performance is the result produced by certain job functions or activities at certain jobs during a certain period of time, which shows the quality and quantity of the job.

2. Literature Review

Employee Performance

Performance is a system used to assess and find out if an employee has carried out his job as a whole or is a combination of job results (what one must achieve) and competence (how one achieves it). Indicators for measuring employee performance individually According to Robbins in Sagita (2018: 75) are: Quality, Quantity, Effectiveness, and Job commitment

Job Placement

Placement is the process of placing people in assigned tasks or places in accordance with predetermined requirements. According to Kasmir in Suarni, Yusminah (2016). Employee placement involves several indicators of employee placement itself Yuniarsih and Suwanto (2013), as follows: Education, Job Knowledge, Job Skills, Job Experience, and Age Factor.

Self-Efficacy

According to Kilapong in Kartika, et al (2017) Self-Efficacy is a person's belief in his capacity to achieve success in his job duties and responsibilities. Indicators of self-efficacy According to Bandura in Supriyadi (2016) are: Generality, Magnitude, and Strength

Interpersonal Communication

According to Hardjana in Faidha (2020) Interpersonal Communication is a face-to-face interaction between two people, where the sender can convey the message directly and the recipient of the message can receive and respond directly as well. The indicators used for measuring interpersonal communication According to Wahyuni (2013), as follows: Openness, Empathy, Supportive attitude, Positive attitude, and Equality

Framework

The framejob of thought in this study consists of 4 (four) variables, namely 3 (three) independent variables and 1 (one) dependent variable. The independent variables (independent) used are job placement (X1), self-efficacy (X2), and interpersonal communication (X3). While the dependent variable (bound) used is employee performance (Y). For more details, see the following image:

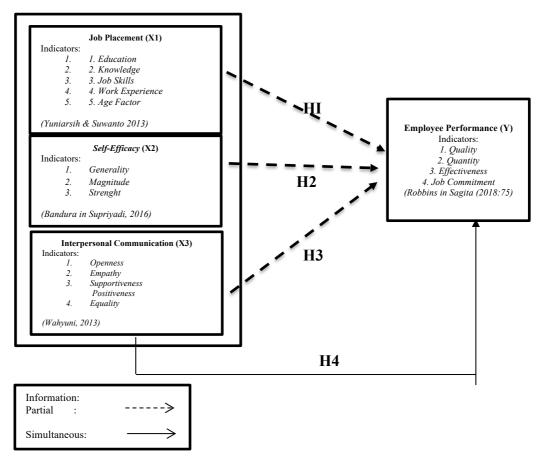


Figure 1. Framework

Hypothesis

Based on the development of these hypotheses, it can be concluded that the hypotheses per variable are as follows:

- 1. H1: Allegedly Work Placement Affects Employee Performance at PT. Alima Usaha Samudera Shipyard Bulang Tanjungpinang
- 2. H2: It is suspected that Self-efficacy has an effect on Employee Performance at PT. Alima Usaha Samudera Shipyard Bulang Tanjungpinang
- 3. H3: It is suspected that Interpersonal Communication has an effect on Employee Performance at PT. Alima Usaha Samudera Shipyard Bulang Tanjungpinang
- 4. H4: Allegedly Work Placement, Self-Efficacy, and Interpersonal Communication have an effect on Employee Performance at PT. Alima Usaha Samudera Shipyard Bulang Tanjungpinang

3. Methodology

In this study, the author uses quantitative research methods, Sugiyono (2018:15) suggests that quantitative research methods can be interpreted as research methods based on the philosophy of positivism, used to research on certain samples, data collection using research instruments, quantitative data analysis /statistics, with the aim of testing the established hypothesis.

Population

According to Sugiyono (2018:130) population is a generalization area consisting of objects/subjects that have certain qualities and characteristics determined by researchers to be studied and then drawn conclusions. The population in this study were employees at PT. Alima Usaha Samudera Shipyard Kampung Bulang Tanjungpinang and based on data obtained from the PT, there are 36 active people

Sample

According to Sugiyono (2018:139) the sample is part of the number and characteristics possessed by the population. In this study, the sampling technique used is saturated sampling where according to Sugiyono (2018:139) saturated sampling is a sampling technique when all members of the population are used as samples. Therefore, the number of samples in this study is as large as the existing population of 36 people.

4. Result and Discussion

Descriptive Statistics

Descriptive statistics aim to see an overview of the data used in this study. The following are the results of descriptive statistical calculations with SPSS 26 as follows:

	Descriptive Statistics					
	N	Minimum	Maximum	Mean	Std. Deviation	
KINERJA KARYAWAN	36	29	40	34.61	3.165	
PENEMPATAN KERJA	36	35	50	42.50	4.102	
SELF EFFICACY	36	32	45	38.28	3.461	
KOMUNIKASI INTERPERSONAL	36	33	50	43.47	4.607	
Valid N (listwise)	36					

Table 1. Descriptive Statistics Test Results.

Source: SPSS Processed Data Output Version 26, 2021

Based on the data presented in table 1 above, it is known that in the employee performance variable, the minimum answer of the respondent is 29 and the maximum is 40, with an average total answer of 34.61 and a standard deviation of 3.165. job placement variable, the respondent's minimum answer is 35 and the maximum is 50, with an average total answer of 42.50 and a standard deviation of 4.102. Self-Efficacy variable, the minimum answer of the respondent is 32 and the maximum is 45, with an average total answer of 38.28 and a standard deviation of 3,461. Interpersonal communication variable, the minimum answer of the respondent is 33 and the maximum is 50, with an average total answer of 3,461. Interpersonal communication variable, the minimum answer of 43.47 and a standard deviation of 4.607.

Validity Test and Reliability Test

Validity test is used to measure whether or not a questionnaire is valid. A questionnaire is said to be valid if the question or statement on the questionnaire is able to reveal something that is measured by the questionnaire (Ghozali, 2016; 152). While the reliability test is a tool to measure a questionnaire

which is an indicator of the construct variable. A questionnaire is said to be reliable or reliable if a person's answer to a question is consistent or stable from time to time (Ghozali, 2016:47). Based on the results of the validity tests carried out, it can be seen that all instruments in this study are declared valid, namely the calculated r value is greater than the rtable value of 0.3291 so that all instruments can be used in this study. From the results of reliability using the variables of job placement, self-efficacy, interpersonal communication and employee performance, Cronbach's Alpha value is greater than the suggested Cronbach's Alpha, which is > 0.60 so the instrument is feasible to use in research.

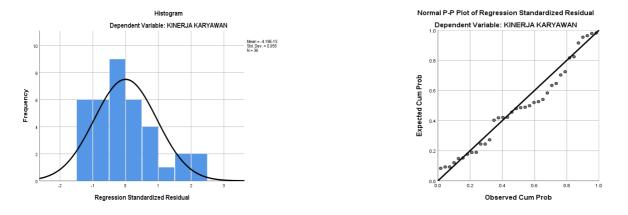


Figure 2, Histogram & P-Plot Graph Results

Source: SPSS Processed Data Output Version 26, 2021

Based on Figures 2 above, the histogram chart shows that the pattern is normally distributed. However, the conclusions on this histogram graph cannot be ascertained for the normality of the data for small amounts. Likewise with the P-Plot graph, at first glance it looks normal because the distribution of the residual data looks close to normal. However, the normality of the results with the P-Plot graph is still not certain. Therefore, to get more definite and convincing results, non-parametric statistical tests were carried out with the Kolmogorov-Smirnov (K-S) test with a significant value above > 0.05, then the data were normally distributed. The test results using the Kolmogorov-Smirnov test can be seen in table 2 below:

One-Sample Kolmogorov-Smirnov Test					
		Unstandardiz ed Residual			
N		36			
Normal Parameters ^{a,b}	Mean	.0000000			
	Std. Deviation	1.24896943			
Most Extreme Differences	Absolute	.125			
	Positive	.125			
	Negative	073			
Test Statistic		.125			
Asymp. Sig. (2-tailed)		.171°			
- Test distribution is blaumed					

Table 2. Kolmogorov-Smirnov

a. Test distribution is Normal.

b. Calculated from data.

c. Lilliefors Significance Correction.

Source: SPSS Processed Data Output Version 26, 2021

Based on the Kolmogorov-Smirnov test in table 2 above, it can be seen that the Asymp value. Sig (2-tailed) was 0.171 above 0.05 (>0.05). This means that the residual data is normally distributed.

Multicollinearity Test

According to Ghozali 92016:103) the multilinearity test aims to test whether the regression model finds a correlation between the independent (independent) variables.

	Collinearity Statistics			
Model	Tolerance	VIF		
1 (Constant) Penempatan Kerja Self-efficacy Komunikasi Interpersonal	.626 .155 .140	1.170 1.226 1.229		

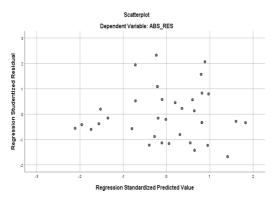
Table 3. Multicollinearity Test Results

Source: SPSS Processed Data Output Version 26, 2021

Based on table 3 above, it can be seen that the calculation results show the tolerance value of the independent variable has a tolerance > 0.10 and the calculation results of the VIF value show a value of < 10.00. Thus, it can be concluded that there is no multicollinearity between the independent variables in the regression model.

Heteroscedasticity Test

According to Ghozali (2016:134) heteroscedasticity test is to test whether in the regression model there is an inequality of variance from the residual value of one observation to another observation.





It can be seen in Figure 3 that the points spread randomly, not forming a clear pattern that is clearly spread both above and below the number 0 (zero) on the Y axis. It can be concluded that there is no heteroscedasticity. However, to further strengthen the above statement, heteroscedasticity test was also carried out using the Glejser test method, provided that if the significant value was greater than > 0.05 then there was no heteroscedasticity.

М	odel	Sig.
1	(Constant)	.465
	Penempatan_Kerja	.265
	Self_Efficacy	.589
	Komunikasi_Interpersonal	.220

Source: SPSS Processed Data Output Version 26, 2021

Multiple Linear Regression Analysis

Multiple linear regression analysis is used to measure the strength of the relationship between two or more variables, also shows the direction of the relationship between the dependent variable and the independent variable (Ghozali, 2016: 86). This analysis is used to find out how much the influence of independent variables, namely: work placement (X1), self-efficacy (X2), interpersonal communication (X3), on employee performance (Y). The multiple linear regression equation is as follows:

$$Y = \alpha + \beta 1X1 + \beta 2X2 + \beta 3X3 + \beta 4X4 + e$$

Y	= Dependent Variable
α	= Constanta
β1 β2 β3	= Coefficient
X1,X2,X3,X4	= Independent Variables
e	= Standard error

Table 5. Multiple Linear Regression Test Results

	Coefficients ^a							
	Unstandardized Coefficients							
Mode	el	В	Std. Error	Beta	t	Sig.		
1	(Constant)	4.028	3.959		1.018	.317		
	PENEMPATAN KERJA	.626	.058	.812	10.756	.000		
	SELF-EFFICACY	.155	.071	.170	2.196	.035		
	KOMUNIKASI INTERPERSONAL	.140	.053	.204	2.634	.013		

a. Dependent Variable: KINERJA KARYAWAN

Source: SPSS Processed Data Output Version 26, 2021

Based on table 5 above, multiple linear regression equations can be arranged as follows:

Y = 4.028 + 0.626 (X1) + 0.155 (X2) + 0.140 (X3) + e

Coefficients ^a						
Unstandardized Standardized						
		Coeffi	cients	Coefficients		
Model		В	Std. Error	Beta	t	Sig.
1	(Constant)	4.028	3.959		1.018	.317
	PENEMPATAN KERJA	.626	.058	.812	10.756	.000
	SELF-EFFICACY	.155	.071	.170	2.196	.035
	KOMUNIKASI	.140	.053	.204	2.634	.013
	INTERPERSONAL					

Table 6. Partial T Test Results

Partial Test

a. Dependent Variable: KINERJA KARYAWAN

Source: SPSS Processed Data Output Version 26, 2021

The conclusions that can be drawn from the analysis of table 6 above are as follows:

Job placement Variable

Work Placement Variable with a sig value of 0.000 and a tcount of 10,756. This means that the sig value is smaller than the significance level of $0.05 \ (0.000 < 0.05)$. And based on the comparison of tcount with ttable , it was found that tcount > ttable (10,756 > 2,037). So in this case, H1 is accepted and H0 is rejected, so that Work Placement (X1) partially has a significant positive effect on employee performance (Y).

Self-efficacy Variable

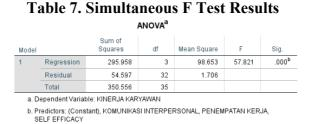
Self-efficacy variable with sig value of 0.35 and tcount of 2.196. This means that the sig value is smaller than the 0.05 significance level (0.035 > 0.05). And based on the comparison of tcount with ttable , it was found that tcount > ttable (2.196 > 2.037). So in this case, H2 is accepted and H0 is rejected, so that Self-efficacy (X2) partially has a significant positive effect on employee performance (Y).

Interpersonal Communication Variable

Interpersonal Communication Variable with sig value 0.13 and tcount 2.634. This means that the sig value is smaller than the 0.05 significance level (0.013 > 0.05). And based on the comparison of tcount with ttable , it is found that tcount > ttable, but t count has a negative value (2.634 > 2.037). So in this case, H3 is accepted and H0 is rejected, so that Interpersonal Communication (X3) partially has a significant negative effect on Employee Performance (Y).

F Test (Simultaneous Testing)

The F test is used to determine the significant level of the effect of the independent variables together (simultaneously) on the dependent variable (Ghozali, 2016: 96).



Source: SPSS Processed Data Output Version 26, 2021

Based on the table above, it can be concluded that the significance value is 0.000 and the calculated F value is 2.90. This means that the sig value is less than 0.05 (0.000 < 0.05). And based on the comparison of Fcount with Ftable (F table = 0.05, df = 32) it is obtained. F count 57.821 is bigger than F table, which is 2.90 (57.821 > 2.90). So in this case H4 is accepted and H0 is rejected which indicates that Work Placement, Self-Efficacy, and Interpersonal Communication simultaneously have a significant effect on Employee Performance.

Coefficient of Determination Test (R2)

According to Ghozali (2016: 95), the Coefficient of Determination (R2) essentially measures how far the model's ability to explain the dependent variables is:

Table 8. Coefficient of Determination Test Results (R2)

Model	R	R Square	Adjusted R Square	Std. Error of the Estimate	
1	.919 ^a	.844	.830	1.306	
a Predictors: (Constant) KOMUNIKASUNTERPERSONAL					

Model Summary

 Predictors: (Constant), KOMUNIKASI INTERPERSONAL, PENEMPATAN KERJA, SELF EFFICACY

Source: SPSS Processed Data Output Version 26, 2021

Based on table 4.27 above, it can be seen that the Adjusted R Square in this study is 0.830. This shows that 83% of the percentage of the contribution of the influence of the independent variables, namely Work Placement, Self-efficacy, and Interpersonal Communication on Employee Performance at PT. Alima Usaha Samudera Shipyard Kampung Bulang Tanjungpinang while the remaining 17% is influenced or explained by other factors not included in this study.

Discussion

The Effect of Work Placement on Employee Performance

Based on the results of the tests that have been carried out, the work placement variable has a sig value of 0.000 and a tcount of 10,756. This means that the sig value is smaller than the significance level of 0.05 (<0.05). And based on the comparison of tcount with ttable , it was found that tcount > ttable (10,756 > 2,037). So in this case, H1 is accepted and H0 is rejected, so that job placement partially has a positive and significant effect on employee performance at PT. Alima Usaha Samudera Shipyard Kampung Bulang Tanjungpinang. This shows that work placement greatly affects employee performance, appropriate work placement will create good employee performance. This is in line with research conducted by Wulandari, Winarsih (2016), which states that work placement has a positive and significant effect on employee performance at the Srikandi Multipurpose Cooperative. And reinforced by the results of research conducted by Hafis Laksmana Nur Aldi (2020), which states that work placement has a positive and significant effect on employee performance at the Hanifa Islamic School Foundation.

The Influence of Self-efficacy on Employee Performance

Based on the results of the tests that have been carried out, the results of the second hypothesis test, where the variable Self-efficacy with a sig value of 0.35 and a tcount of 2.196. This means that the sig value is smaller than the significance level of 0.05 (<0.05). And based on the comparison of tcount with ttable, it was found that tcount > ttable (12,196 >2,037). So in this case, H2 is accepted and H0 is rejected, so that Self-efficacy partially has a positive and significant effect on employee performance. This shows that the higher the employee's self-confidence, the higher the employee's performance. The results of this study are in line with research conducted by Rinna Ribka Rimper, Lotje Kawet (2014), which states that there is a positive and significant influence between Self-efficacy on employee performance at PT. PLN (Persero) Manado area. And reinforced by the results of research conducted by Jenny Fauziah (2016), which states that there is a positive and significant effect of Self-efficacy on employee performance at PT. Pandu Siwi Sentosa Samarinda.

The Effect of Interpersonal Communication on Employee Performance

Based on the results of the tests that have been carried out, the results of the third hypothesis test, where the Interpersonal Communication Variable with a sig value of 0.13 and a tcount value of 2.643. This means that the sig value is smaller than the significance level of 0.05 (<0.05). And based on the comparison of tcount with ttable, it was found that tcount > ttable (0.13 > 2.037). So in this case, H3 is accepted and H0 is rejected, so that interpersonal communication partially has a positive and significant effect on employee performance. This shows that if interpersonal communication is well maintained it will create good employee performance as well. The results of this study are in line with research conducted by Syifa Aulia Gumay, Agus Dermani Daryanto Seno (2018), which states that interpersonal communication has a significant influence on employee performance at PT. Euro Management Indonesia. And reinforced by the results of research conducted by Faidha (2020), stating that interpersonal communication has a significant influence in improving employee performance carried out by family planning field extension workers BKKBN Southeast Sulawesi Province.

The Influence of Work Placement, Self-efficacy and Work Motivation on Employee Performance

The fourth hypothesis testing is that the significance value is 0.000 and the calculated F value is 2.90. This means that the sig value is less than 0.05 (0.000 < 0.05). And based on the comparison of F arithmetic with F table (F table = 0.05, df = 32) obtained F arithmetic 57.821 is greater than F table which is 2.90 (57.821 > 2.90). So in this case H4 is accepted and H0 is rejected which indicates that Work Placement, Self-efficacy and Interpersonal Communication simultaneously have a significant effect on Employee Performance. The conclusions are in line with research conducted by Ali Choiron (2015), which states that simultaneously Self-efficacy (self-efficacy) and interpersonal communication affect the performance of SMPN 1 Kerinci Kanan, Siak Regency.

5. Conclusion

Based on the results of research conducted by the author with the title Factors of job placement, self-efficacy, and interpersonal communication on employee performance at PT. Alima Usaha Samudera Shipyard Kampung Bulang Tanjungpinang, the following conclusions can be drawn: Partial testing proves that Job Placement has a significant positive effect on employee performance at PT. Alima Usaha Samudera Shipyard Kampung Bulang Tanjungpinang with a comparison value of tcount with ttable (10,756 > 2,037) and a probability value of 0.000 < 0.05. Partial testing proves that Self-

efficacy has a significant positive effect on employee performance at PT. Alima Usaha Samudera Shipyard Kampung Bulang Tanjungpinang with a comparison value of tcount with ttable (2.196 > 2.037) and a probability value of 0.35 < 0.05. Partial testing proves that Interpersonal Communication has a significant positive effect on employee performance at PT. Alima Usaha Samudera Shipyard Kampung Bulang Tanjungpinang with a comparison value of tcount with ttable (2,634 > 2.037) and a probability value of 0.13 < 0.05. Simultaneous testing proves that Work Placement, Self-efficacy, and Interpersonal Communication have a significant effect on Employee Performance at PT. Alima Usaha Samudera Shipyard Kampung Bulang Tanjungpinang with a comparison value of Fcount with Ftable (57.821 > 2.90) with a probability value of 0.000 < 0.05, the simultaneous test is declared significant.

Based on the results of the research that has been done, the following are some suggestions that can be given by researchers. It is hoped that the PT. Alima Usaha Samudera Shipyard Kampung Bulang Tanjungpinang must pay attention to employee work placement because work placement greatly affects the quality of work produced by these employees. It is hoped that the PT. Alima Usaha Samudera Shipyard Kampung Bulang Tanjungpinang continues to instill or generate confidence for employees by holding training that can add knowledge to employees so that they can raise their confidence again. It is hoped that the PT. Alima Usaha Samudera Shipyard Kampung Bulang Tanjungpinang continues to hold activities that can maintain employee interpersonal communication in the company so that communication between employees goes well. It is hoped that the PT. Alima Usaha Samudera Shipyard Kampung Bulang Tanjungpinang in the future will continue to try to provide new innovations that have never been held in the company. In further research, hopefully this research can be used as reference material for further research and can be a reference for the development of knowledge about human resources related to work placement, self-efficacy, and interpersonal communication and employee performance. It is hoped that further research can expand research variables that affect employee performance.

References

- Abubakar, F (2015) Pengaruh Komunikasi Interpersonal antara dosen dan mahasiswa terhadap motivasi belajar dan prestasi akademik mahasiswa ilmu keperawatan disekolah tinggi ilmu kesehatan muhammadiyah Lhokseumawe. *Jurnal Pekomnas*
- Afandi, P. (2018). Manajemen Sumber Daya Manusia (Teori, Konsep dan Indikator). Riau: Zanafa Publishing.
- Aldilaningsari, dkk (2014) Pengaruh Penempatan Kerja Terhadap Kinerja (Studi pada karyawan PT. Bank Jatim Cabang Malang. *Jurnal Administrasi Bisnis*
- Aldy, H. L. N (2020), Pengaruh Penempatan Kerja Terhadap Kinerja Karyawan Pada Yayasan Hanifa Islamic School, *Jurnal Ekonomi Efektif*
- Ali Choiron (2015), Pengaruh Kompetensi Profesional Guru, Efikasi Diri, Dan Komunikasi Interpersonal Terhadap Kinerja Guru Smpn 1 Kerinci Kanan Kabupaten Siak
- Faidha (2020), Pengaruh Komunikasi Interpersonal Terhadap Kinerja Penyuluh Keluarga Berencana (Pkb) Di Bkkbn Propinsi Sulawesi Tenggara, *Jurnal Studi Kepemerintahan*
- Fattah, H. (2017). Kepuasan Kerja dan Kinerja Pegawai. Yogyakarta: Elmatera.
- Fauziah, dkk (2016), Pengaruh Budaya Organisasi, Pengembangan Karier Dan Self Efficacy Terhadap Kinerja Karyawan PT. Pandu Siwi Sentosa Samarinda, *Jurnal Manajemen*
- Gumay, S. A & A (2018), Pengaruh Komunikasi Interpersonal dan lingkungan Kerja Terhadap Kinerja Karyawan PT. Euro Management Indonesia, *Jurnal Administrasi Bisnis*
- Ghozali, I. (2016). Aplikasi Analisis Multivariete dengan Program IBM SPSS 23.
- Handayani, I. T (2019) Pengaruh Komunikasi Interpersonal, Kompensasi, Stress Kerja dan Konflik Kerja Terhadap Produktivitas Kerja Pada Pegawai PT. Pelindo 1 Cabang Tanjungpinang

- Harjono, dkk (2015) Pengaruh kepemimpinan transformasional dan *Self Efficacy* Terhadap Kinerja pegawai PT. Air Manado. *Jurnal EMBA*
- Hatauruk, R. M & P (2014) Respons Gerakan Kapal Perikanan Hasil Optimisasi Terhadap Gelombang. *Jurnal Perikanan dan Kelautan*
- Hidayat, H, I (2016), Pengaruh Self Esteem Dan Self Efficacy Terhadap Kinerja Karyawan Studi pada Karyawan PT. Tomo Food Industri, Sumedang, *Jurnal Sains Manajemen & Akuntansi*
- Kartika, dkk (2017). Pengaruh Self-Efficacy Terhadap Kepuasan Kerja dan Kinerja Karyawan di Hotel Maxone Dharmahusada, Surabaya. 15.
- Kasmir (2016: 13), Penempatan Kerja Dan Rotasi Kerja Vs Kinerja Karyawan,
- Mansur, (2017) Pengaruh penempatan kerja dan stress kerja terhadap kinerja pegawai pada dinas kependudukan catatan sipil tenaga kerja dan transmigrasi kabupaten soppeng. Jurnal Mirai Managemet.
- Muaja, dkk (2017) Pengaruh Penempatan Kerja Dan Pengalaman Kerja Terhadap Kinerja Karyawan Pada Pt.Bank Sulutgo Kantor Cabang Utama Manado, *Jurnal EMBA*
- Muis, dkk (2018) Pengaruh Kompetensi, Kompensasi dan kepuasan kerja terhadap kinerja pegawai pada badan pengembangan sumber daya manusia (BPSDM) Prov, Sulawesi Selaran. *Jurnal Mirai Management*
- Mulyana. (2014). *Ilmu Komunikasi: Suatu Pengantar*. Cetakan ke 18. Bandung: PT. Remaja Rosdakarya.
- Nuzula, N. I & T (2016) Analisa Regulasi Dan Kebijakan Pemerintah Dalam Meningkat Daya Saing Industri Perkapalan Nasional
- Nurhasanah. (2017). Pengantar Manajemen Sumber Daya Mnausia (1st ed.). Tanjungpinang: UMRAH Press
- Priansa, (2018) Perencanaan dan Pengembangan SDM. Alfabeta, Bandung
- Priansa (2016) Manajemen SDM dalam Organisasi Publik dan Bisnis. Bandung: Alfabeta

Provinsi Kepulauan Riau Dalam Angka 2018". BPS Kepulauan Riau

- Putri, P. E. V & I (2016). Pengaruh Self-Efficacy dan Motivasi Kerja Terhadap Kepuasan Kerja Pegawai Bagian Perlengkapan Sekretariat Kabupaten Klungkung. E-Jurnal Manajemen Unud, 27(11), 7339–7365.
- Rimper, R. R & L (2014), Pengaruh Perencanaan Karir Dan Self Efficacy Terhadap Kinerja Karyawan Pada Pt. Pln (Persero) Area Manado. *Jurnal EMBA*
- Sariani, D (2014), Pengaruh Penggunaan Smartphone terhadap komunikasi interpersonal Masyarakat Kota Batam. *CBIS Journal*
- Shofiah, V & R (2014) *self-efficacy* dan *self-regulation* Sebagai unsur penting dalam pendidikan karakter (Aplikasi Pembelajaran mata kuliah akhlak tasawuf), *Kutubkhanah: jurnal penelitian social keagamaan.*
- Sugiyono. (2018). Metode Penelitian Kuantitatif, Kualitatif Dan R&D. Bandung: Alfabeta.
- Sujarweni, V. Wiratna (2015) Statistik untuk bisnis dan Ekonomi. Yogyakarta: Pustaka Baru Press
- Suzanto, B & A (2012) Pengaruh budaya organisasi, komunikasi interpersonal dan komitmen organisasi terhadap kinerja pegawai pada *Unit Network Management System Infratel* PT. Telekomunikasi Indonesia TBK. *Jurnal Ekonomi, Bisnis & Entrepreneurship*
- Ulinnuha, A (2018) Pengaruh rekrutmen, penempatan kerja dan konflik kerja terhadap kinerja karyawan pada kantor pusat PT. Pengusahaan Daerah Industri Pulau Batam (Persero)
- Utami, S. P (2015), Pengaruh Kepemimpinan, Motivasi Dan Komunikasi Interpersonal Terhadap Kinerja Karyawan Pada Biro Perjalanan Wisata "Panen Tour", *Jurnal Ilmiah WIDYA*
- Winda Jennifer (2014), Penelitian tentang Pendidikan, Pelatihan dan Penempatan Kerja Pengaruhnya Terhadap Kinerja Pegawai Di Kantor Inspektorat Kota Manado, *Jurnal EMBA*
- Wulandari, R. W (2016), Pengaruh Rekrutmen, Seleksi, dan Penempatan Karyawan Terhadap Kinerja Karyawan. Jurnal Imu dan Riset Manajemen

- Yuliawati, E (2015) Analisis Pengaruh Rekrutmen SDM, Kesesuaian Penempatan Karyawan dan lingkungan kerja fisik Terhadap Kinerja Karyawan Produksi Weaving (Studi Kasus Pada PT. Sandratex Ciputat- Tanggerang Selatan)
- Yuniasih, Y & S (2016) Pengaruh penempatan dan komunikasi terhadap kinerja karyawan (Suatu penelitian pada staff pegawai non manajer di bank tabungan pension nasional TBK. Kota Tasikmalaya. *Jurnal Ekonomi Manajemen*.